
Data recording

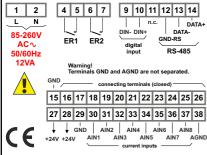


MultiLog

DATA PRESENTATION

Individual alphanumeric description (text) of each of the recorded channels is possible. The multi-language menu assisted with full text descriptions makes the unit configuration process quite easy.





version with current inputs

MultiLog SRD-99

data recorder

- up to 8 inputs 0/4 20 mA or Pt100/Pt500/Pt1000
- 2 electronic relay outputs (optoMOS)
- USB Host port for flash data storage and configuration transfer

Microlectra bv.

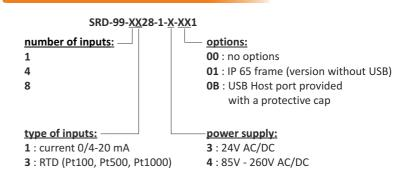
- RS-485 / Modbus RTU
- display measured values in °C or °F
- free configuration and recording software

The MultiLog SRD-99 device is designed to record and display current values as well as to present technological parameters in the form of graphs. The device is equipped with eight temperature (Pt100/500/1000) or current (in the 0/4-20 mA standard) inputs, one pulse (digital) input for controlling the recording process and one USB Host port for flash data storage. However, due to a significant number of configured parameters it is advised to use the attached configuration software for PCs. SRD-99 has 2 electronic relays with max. load 24V AC (35V DC) 200 mA. Main function of outputs is a signalisation of critical situations, but thanks to expanded menu it is possible to use it in numerous control and regulation applications. Both outputs can be driven by single measurement channel or by group of channels (from 1 to 8 channels) with individually adjustable thresholds for every measurement channel. Signalisation of output state is made as two fields described R1 and R2 in left upper corner of LCD screen.

MEMORY

Internal memory has 2 MB capacity (0.5 million data recordings altogether) or 8 MB in version with USB port (2 milions data recordings). However when a USB flash drive is plugged permanently, it can significantly extend the recording time without a need of data transfering from SRD-99 to a PC. For example: 1GB flash drive allows continuous data recording for over 1 year (8 channels recorded every 1 sec., approx 250 millions data recordings)!

ORDERING



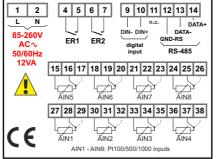
CONTENT OF PACKAGE

- data recorder SRD-99,
- assembly brackets 2 pieces,
- CD-ROM including installation software (Loggy Soft and S-Toolkit) and manuals.





🚺 simex



version with Pt inputs

Data recording

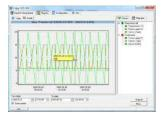
We have extended our offer by ethernet applications and just there is no need to place PC with RS-485/USB converter near the installation. Now it can be installed on any location where internet is available.

Additionally, we have expanded network functionality of SimCorder application. Now, it allows to upgrade your acquisition system of network functions based on TCP/IP protocol. This version consists of server, which collects measurement data from network and records them to database and clients which communicate to the server and allow watching stored data.

SOFTWARE

The **Loggy Soft** enables the visualization, archiving and printing of measurements (e.g. temperature, humidity, pressure) stored in MultiLog device memory.

The **S-Toolkit** enables configuration reading and writing operations, updating the device firmware and obtaining basic information on MultiLog series devices through RS-485 serial interface or flash-disk devices plugged into USB port.





TECHNICAL DATA

Power supply	19 ÷ 50V DC, 16 ÷ 35V AC or 85 ÷ 260V AC/DC, all separated; 7 VA typ., 12 VA max.
Display	graphic LCD, 128 x 64 points, with backlight
Measuring inputs Digital input	1, 4 or 8; Pt100; Pt500; Pt1000 (2 and 3-conductor connection) or 0/4-20 mA inputs; common ground 1 input 24V DC, optocoupled
Measuring range	± 9999 + decimal point (current inputs) -100,0°C ÷ +600,0°C with resolution 0,1°C (RTD inputs) -148°F ÷ +999,9°F with resolution 0,1°F (RTD inputs)
Outputs Sensor supply output	2 electronic relays (ER1, ER2), max. load 24V AC (35V DC) / 200 mA 24 V DC \pm 5%, max. 200 mA (only current version), not separated from measuring inputs
Communication	RS-485 (Modbus RTU) or USB Host port, galvanically isolated, transmission speed: 1200 - 115200 bit/sec.
Memory capacity	2 MB (0.5 million data recordings) in version without USB, 8 MB (above 2 millions data recordings) in version with USB Host port
Data recording period	1 s / 2 s / 5 s / 10 s / 15 s / 20 s / 30 s / 1 min / 2 min / 5 min / 10 min / 15 min / 20 min / 30 min / 60 min
Environmental	operating temp.: 0°C ÷ +50°C; storage temp.: -10°C ÷ +70°C
IP rate protection	version without USB: IP 65 (front), available options: additional frame IP 65 for panel cut-out sealing, door STD-99 (see: accessories) version with USB: a) IP 40, b) IP 54 (when fitted with STD-99 transparent door, see: accessories)
Case	board; material: NORYL - GFN2S E1
Dimensions	96 x 96 x 100 mm (WxHxD); panel cut-out: 90,5 x 90,5 mm
Installation depth	min. 102 mm

ACCESSORIES

100 mm

Microlectra by.

converter

Serial/Internet

router

31,3 mm

USB flash drive An incredibly sn

An incredibly small, light and stylish flash drive offering 2, 4 or 8 GB data storage (31,3 x 12,4 mm / 6 g) has been designed with easy storage and transport in mind.

STD-99 A trans

A transparent door with IP54 rate and a key. The door and its frame are manufactured using the injection moulding technology which ensures that they fit perfectly. The material has been selected to eliminate corrosion and ensure maximum durability.

Portable case P130 (front USB Host, no alarm connectors)



Wall mounted version SRD-N16 (see SRD-N16 data sheet for more details)



Converters:

SRS-U/4-Z45 converter USB/RS-485



SRS-2/4-Z45 converter RS-232/RS-485



211



Microlectra bv. Augustapolder 12. 2992 SR Barendrecht. The Netherlands. www.microlectra.nl info@microlectra.nl





Server

Client

🖵 simex